

VRN2-10/M(R)

Size 10 (D05) • Q_{max} 150 l/min (40 GPM) • p_{max} 320 bar (4600 PSI)



Technical Features

- Pressure reducing relieving valve, spool type, pilot operated with mounting interface acc. to ISO 4401, DIN 24340 (CETOP 05) or in-line design
- > Excellent stability throughout flow range with rapid response to dynamic pressure changes
- Low hysteresis, accurate pressure control and low pressure drop
- Reverse relief protectionw
- > Wide pressure range up to 320 bar
- > High flow capacity
- > Hardened precision parts
- > Adjustable by allen key or hand screw, optionally sealable (lockwire holes)
- In the standard version, the valve housing is phosphated and steel parts are zinc-coated for 240 h protection acc. to ISO 9227

Functional Description

This pilot operated pressure reducing valve is designed to reduce the system pressure at the consumer port. Its 3 way design provides reverse relief protection of the secondary circuit to the tank port. The pressure can be set by an adjustment screw and the valve is optionally equipped with lockwire holes for sealing. Valve bodies for vertical stacking assemblies are available with pressure reduction in ports A and P. Check valves incorporated into the valve bodies MA(B) enable the reverse flow to pass through the valve.

Model MA, MB

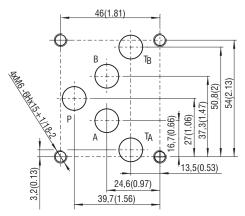
In models MA and MB, the flow enters the valve through port A1 (B1). The input pressure is reduced and routed to port A2 (B2). In model MB the reverse flow passes through a check valve.

Model MP

In model MP, the pressure is reduced from port P2 to port P1.

All models support the connection of a pressure gauge to port M (thread G 1/4).

ISO 4401-05-04-0-05



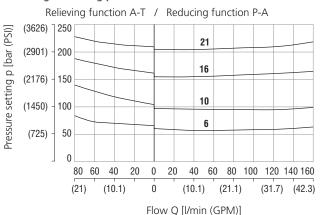
Ports P, A, B, T - max. Ø11.2 mm (0.44 in)

Technical Data

Valve size / Cartridge cavity		Size 10 / K3
Max. flow	l/min (GPM)	150 (40)
Max. operating pressure (ports P, A, B)	bar (PSI)	320 (4640)
Max. operating pressure (port T)	bar (PSI)	160 (2320)
Fluid temperature range (NBR)	°C (°F)	-30 +100 (-22 212)
Fluid temperature range (FPM)	°C (°F)	-20 +120 (-4 248)
Mass - models MA, MB		3.20 (7.05)
- model MP	kg (lbs)	2.85 (6.28)
- model RA1		2.20 (4.85)
	Datasheet	Туре
General information	GI_0060	Products and operating conditions
Mounting interface	SMT_0019	ISO 4401-05-04-0-05 DIN 24340 (CETOP 05)
Spare parts	SP_8010	

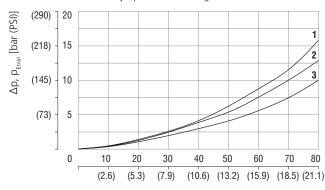
Characteristics measured at $v = 32 \text{ mm}^2\text{/s}$ (156 SUS)

Reducing - relieving pressure related to flow rate



Pressure drop related to flow rate

Flow direction P-A Fully open valve through section



 Models
 Directions

 1
 MA, MB
 A-B, B1-B2

 2
 MP
 P2-P1

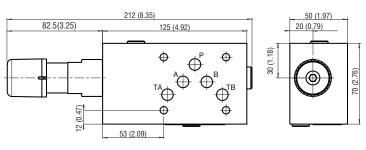
 3
 MA, MB
 A2-A1, B2-B1

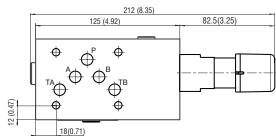
Flow Q [l/min (GPM)]

Page 1 www.argo-hytos.com

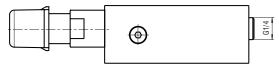






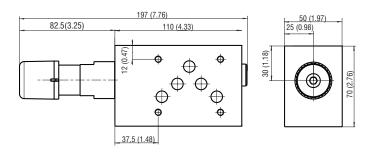


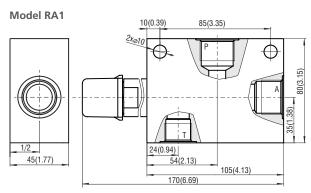
Model MB



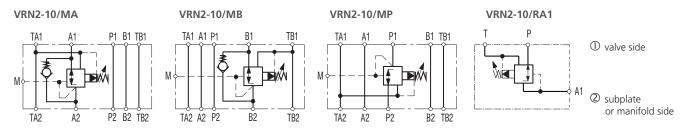
Dimensions in mm (in) Р Port Α Τ Thread M27x2 G3/4 G1/2 Depth of thread 19 (0.75) 16 (0.63) 14 (0.55) Counterbore Ø28 Ø40 Ø33 Depth of counterbore 1 (0.04) 1 (0.04) 1 (0.04)

Model MP



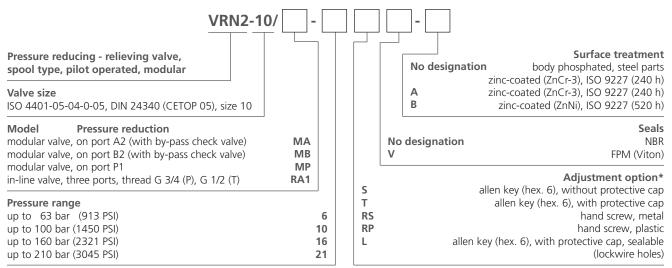


Functional Symbols



Notice: The orientation of the symbol on the name plate corresponds with the valve function.

Ordering Code



*for dimensions of adjustment options see data sheet No.5154