Gear and Cam Pumps

Product series ZP, 206

For oil. For use in SKF CircOil centralized lubrication systems.





The gear and cam pumps in this brochure are **lubricant pumps** that can be used for a large number of tasks.

The indicated delivery rates apply to an operating viscosity of 140 mm²/s and a back pressure of 5 bars. If the operating viscosities or back pressures deviate from these values, the delivery rate and power requirements will change.

Permissible operating viscosity: $20 \text{ to } 1000 \text{ mm}^2\text{/s}.$

Filtering

The pumps require filtration of the lubricant for a maximum particle size of 100 µm.

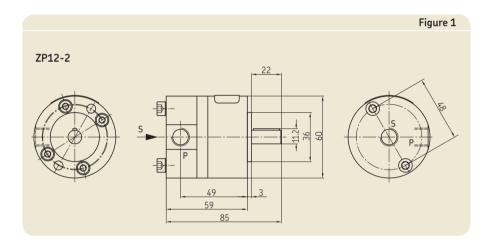
If the metering elements, valves, flow monitors, etc. as well as the friction points to be supplied require finer filtration, that must be provided for in the delivery line (recommended value $25 \mu m$).

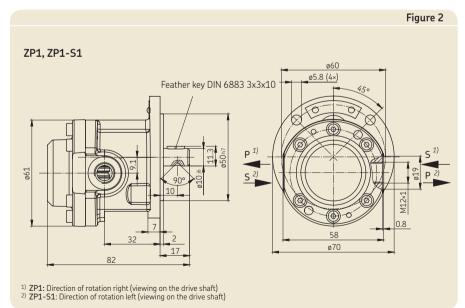


Gear Pumps

For clockwise or counterclockwise rotation, with constant direction of rotation and delivery

							Table 1
Order No.	Delivery rate at 1 400 r/min [I/min]	Max. back pressure [bar]	Required drive power [kW]	Suction head ¹⁾ [mm]	Direction of rotation	Figure	
ZP12-2	1.2	25	0.18	500	right	1	
ZP1 ZP1-S1	2.5	20	0.18	1000	right left	2	
	= viewing on the drive shaft. ports tapped for solderless tube	e connection separately.					
1) with open delivery	y line at 1 400 r/min						





S = suction port, P = pressure port

A CAUTION

The important information on product usage located on the back cover applies to all systems described in this brochure.

Cam Pumps

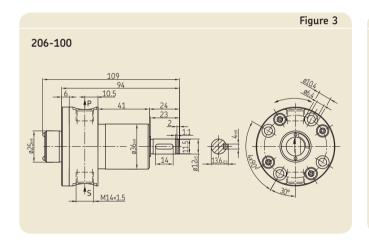
For clock- or counterclockwise rotation, but for constant direction of delivery with changing direction of rotation

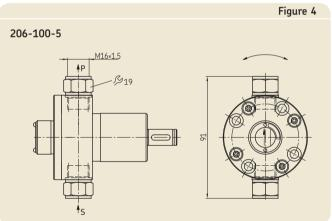
With these valveless piston pumps, the piston is driven directly via a cam so that only three constantly moving elements are involved.

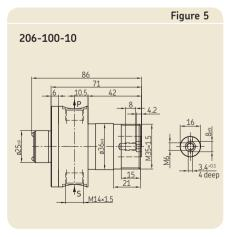
This configuration results in dependable operation and a long service life.

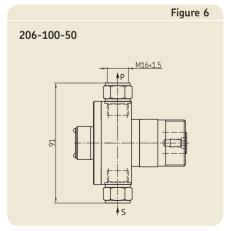
The fluids to be pumped must have enough lubricity for the pump to lubricate itself.

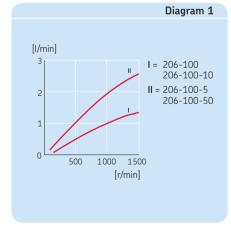
								Table 2			
Order No.	Delivery rate ¹⁾ at 1500 r/min [I/min]	Max. back pressure [bar]	Permissible speed range [r/min]	Suction- head ²⁾ [mm]	Ext. suction and delivery tube diam. [mm]	Direction of rotation	Model	Figure			
206-100 206-100-5	1.3 2.6	5 3	50-1500	1000	8 10	any	with shaft butt	3 4			
206-100-10 206-100-50	1.3 2.6	5 3	50-1500	1000	8 10	any	with slotted coupling	5 6			
Order adapters with ports tapped for solderless tube connection separately.											
 The delivery rate depends on the speed, viscosity, suction and deliveryhead (→ diagram 1). With open delivery line; the suction head depends on the speed and viscosity. 											











S = suction port, P = pressure port

→ Diagram 1 shows the delivery rate for a suction head of 0.5 m at 3 bars back pressure for a mineral oil with a viscosity of 140 mm²/s.

The Power of Knowledge Engineering

Combining products, people, and application-specific knowledge, SKF delivers innovative solutions to equipment manufacturers and production facilities in every major industry worldwide. Having expertise in multiple competence areas supports SKF Life Cycle Management, a proven approach to improving equipment reliability, optimizing operational and energy efficiency and reducing total cost of ownership.

These competence areas include bearings and units, seals, lubrication systems, mechatronics, and a wide range of services, from 3-D computer modelling to cloud-based condition monitoring and asset management services.

SKF's global footprint provides SKF customers with uniform quality standards and worldwide product availability. Our local presence provides direct access to the experience, knowledge and ingenuity of SKF people.

Important information on product usage

SKF and Lincoln lubrication systems or their components are not approved for use with gases, liquefied gases, pressurized gases in solution and fluids with a vapor pressure exceeding normal atmospheric pressure (1 013 mbar) by more than 0,5 bar at their maximum permissible temperature.

Further brochures:

1-1204-3-EN Gerotor Pumps, Product series 1431-9201-EN Transport of Lubricants in Centralized Lubrication Systems

SKF Lubrication Systems Germany GmbH

Berlin Plant Motzener Str. 35/37 · 12277 Berlin PO Box 970444 · 12704 Berlin Germany

Tel. +49 (0)30 72002-0 Fax +49 (0)30 72002-111 This brochure was presented to you by:

® SKF is a registered trademark of the SKF Group.

© SKF Group 2015

The contents of this publication are the copyright of the publisher and may not be reproduced (even extracts) unless prior written permission is granted. Every care has been taken to ensure the accuracy of the information contained in this publication. However, no liability can be accepted for any loss or damage, whether direct, indirect or consequential, arising out of use of the information contained herein.

PUB LS/P2 14545 EN · August 2015 · 1-1200-EN

