

**Data Sheet** 

# PLUS+1® Controllers MC050-120 and MC050-122



#### **Mobile Machine Management**

MC050-120 and MC050-122 controllers are elements of the flexible, powerful, expandable, and affordable PLUS+1 family of mobile machine management products. These devices are general-purpose controllers that are equally suited for use as members of a distributed machine control system, with intelligence in every node, or as stand-alone controllers.

#### **Product Highlights**

The MC050-120 employs a 32 bit Cortex-M3 Processor, providing the controller with extremely fast single cycle processing speed and 512K internal flash. The MC050-122 has an application key that enables the use of Danfoss developed GUIDE machine control solutions. The same GUIDE HWD file is used with both controllers.

#### **Application Development**

Users develop MC050-120 and MC050-122 applications with PLUS+1 GUIDE. This Microsoft® Windows® based development environment features a user-friendly, field proven, icon-based graphical programming tool, application downloader, and service/diagnostic tool.

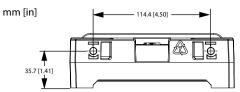
## Features

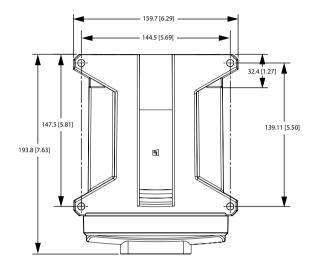
- User-programmable with PLUS+1 GUIDE (Graphical User Integrated Development Environment)
- 50 pins: (1) Deutsch® DRC connector
- ARM 32 bit Cortex-M3 running at 120 MHz
- FRAM non-volatile memory
- 12 bit analog-to-digital converter
- 24 inputs
  - (6) universal (DIN/AIN/FreqIN) that are user-defined as either:
    - Analog: with configurable ranges 0 to 5.25 Vdc (with over range protection) or 0 to 36 Vdc; Digital: pull up (5 Vdc), pull down (0 Vdc) or pull to center (2.5 Vdc);
    - Frequency (timing): 1 Hz to 10 kHz
  - (10) digital (DIN) configurable as pull up (5 Vdc), pull down (0 Vdc)
  - (4) digital/analog (DIN/AIN) that are user-defined as either:
    - Digital: pull up (5 Vdc), pull down (0 Vdc) or pull to center (2.5 Vdc);
  - Analog: 0 to 5.25 Vdc or 0 to 36 Vdc
  - (2) analog (AIN/Temp/Rheo) 0 to 5.25 Vdc or 0 to 10,000 ohm rheostat
  - (2) fixed range analog (AIN/CAN shield)
     0 to 5.25 Vdc or CAN shield pin

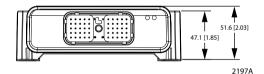
- 14 outputs
  - (6) universal (PWMOUT/DOUT/PVGOUT) that are user-defined as either:
    - Digital: (3 A), configurable as source or sink; PWM: (30 to 4000 Hz), configurable as open or closed loop with current control;
    - Analog voltage: open loop PWM at 4000 Hz
      Any PWMOUT/DOUT/PVGOUT can be used to
  - provide reference power to one PVG valve
  - (6) digital (DOUT) (3 A), configurable as source only
  - (2) digital/PVG power supply (DOUT/PVG Pwr)
     (3 A), user-configurable; one DOUT/PVG Pwr will power up to three PVGs
  - 9 to 36 Vdc power supply, monitored internally
- 2 CAN 2.0 B ports, the fixed range analog input can be configured as the shield pin
- Power supply for external sensors rated at 5 Vdc to 500 mA, and regulated internally
- 2 LEDs under user control
- 3 mounting alternatives: stack, end, or side
- MC050-122 contains application key required to run Danfoss developed machine control application software
- CE compliant



### MC050-120 and MC050-122 Dimensions and Pin Assignments







#### Caution

PCB damage may occur. All device power supply + pins must be connected to battery +.

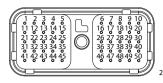
#### Caution

This device is not field serviceable. Opening the device housing will void the warranty.

# **Specifications**

specifications			
Supply voltage	9 to 36 Vdc		
Operating temperature (ambient)	-40°C to 70°C [-40°F to 158°F]		
Storage temperature	-40°C to 85°C [-40°F to 185°F]		
Programming temperature	-40°C to 70°C [-40°F to 158°F]		
IP rating (with mating connector attached)	IP 67		
EMI/RFI rating	100 V/M		
Weight	0.53 kg [1.16 lb]		
Vibration	IEC 60068-2-64		
Shock	IEC 60068-2-27 test Ea		
Maximum current, sourcing	40 A		
Maximum current, sinking	8 A		

#### MC050-120 and MC050-122 50 Pin Connector



#### Connector

Pin	Controller function	Pin	Controller function	
C1-P1	Power ground -	C1-P26	DIN/AIN/FreqIN	
C1-P2	Power supply +	C1-P27	DIN/AIN/FreqIN	
C1-P3	CAN0+	C1-P28	DIN/AIN/FreqIN	
C1-P4	CAN0 -	C1-P29	DIN/AIN/FreqIN	
C1-P5	AIN/CAN0 shield	C1-P30	DIN/AIN/FreqIN	
C1-P6	DIN	C1-P31	AIN/Temp/Rheo	
C1-P7	DIN	C1-P32	AIN/Temp/Rheo	
C1-P8	5 Vdc sensor power +	C1-P33	DOUT	
C1-P9	Sensor power ground -	C1-P34	DOUT	
C1-P10	DIN	C1-P35	DOUT	
C1-P11	DIN	C1-P36	DOUT	
C1-P12	DIN	C1-P37	DOUT	
C1-P13	DIN	C1-P38	DOUT	
C1-P14	DIN	C1-P39	DOUT/PVG Pwr	
C1-P15	DIN	C1-P40	DOUT/PVG Pwr	
C1-P16	DIN	C1-P41	PWMOUT/DOUT/PVGOUT	
C1-P17	DIN	C1-P42	PWMOUT/DOUT/PVGOUT	
C1-P18	DIN/AIN	C1-P43	PWMOUT/DOUT/PVGOUT	
C1-P19	DIN/AIN	C1-P44	PWMOUT/DOUT/PVGOUT	
C1-P20	CAN1 +	C1-P45	PWMOUT/DOUT/PVGOUT	
C1-P21	CAN1 -	C1-P46	PWMOUT/DOUT/PVGOUT	
C1-P22	AIN/CAN1 shield	C1-P47	Power supply +	
C1-P23	DIN/AIN	C1-P48	Power supply +	
C1-P24	DIN/AIN	C1-P49	Power supply +	
C1-P25	DIN/AIN/FreqIN	C1-P50	Power supply +	

Use care when wiring mating connector.
Above pinouts are for device pins.

# **Ordering Information**

MC050-120	11130956
MC050-122	11130957

Related product	Danfoss material number		
CG150 CAN/USB Gateway	10104136		
Deutsch® mating connector bag assembly	10102024 (16 to 20 AWG)	10100946 (20 to 24 AWG)	
PLUS+1 GUIDE single user license	10101000		

Danfoss product literature on line at: www.danfoss.com

#### Danfoss Power Solutions (US) Company 2800 East 13th Street Ames, IA 50010, USA Phone: +1 515 239 6000

Danfoss Power Solutions GmbH & Co. OHG Krokamp 35 D-24539 Neumünster, Germany Phone: +49 4321 871 0 Danfoss Power Solutions ApS Nordborgvej 81 DK-6430 Nordborg, Denmark Phone: +45 7488 2222 Danfoss Power Solutions Trading (Shanghai) Co. Ltd. Building #22, No. 1000 Jin Hai Rd Jin Qiao, Pudong New District Shanghai, China 201206 Phone: +86 21 3418 5200

Danfoss can accept no responsibility for possible errors in catalogues, brochures and other printed material. Danfoss reserves the right to alter its products without notice. This also applies to products already on order provided that such alterations can be made without changes being necessary in specifications already agreed.

All trademarks in this material are property of the respective companies. Danfoss and the Danfoss logotype are trademarks of Danfoss A/S. All rights reserved.